
Picture Graphs, & Tables

Directions: Solve for the following charts, graphs, & tables.

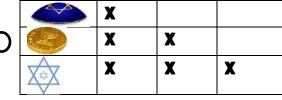
I. Lizbeth's mom went shopping for Hanukkah supplies. She bought two Menorahs and five dreidels. Which of the following tables shows what Lizbeth's mom bought?






2. Which graph shows the correct number of Stars of David, Gelts, and Yakamas.

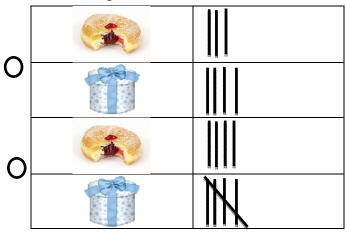




| \ | | | | | |
|----------|----|---|---|---|---|
| J | | X | X | | |
| | | X | X | X | X |
| | XX | X | X | X | X |

3. Which chart shows the correct number of doughnuts and presents?





4. Which graph shows the correct number of presents and Star of Davids?




| \bigcirc | T | X | X | X | X | X | X | | |
|------------|---|---|---|---|---|---|---|---|--|
| 0 | | X | X | X | X | X | X | X | |


| | T | X | X | X | X | X | X | X | |
|---|---|---|---|---|---|---|---|---|--|
| O | X | X | X | X | X | X | X | X | |

Picture Graphs, & Tables Answer Key

Directions: Solve for the following charts, graphs, & tables.

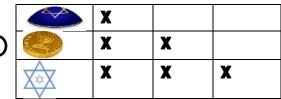
I. Lizbeth's mom went shopping for Hanukkah supplies. She bought two Menorahs and five dreidels. Which of the following tables shows what Lizbeth's mom bought?






2. Which graph shows the correct number of Stars of David, Gelts, and Yakamas.

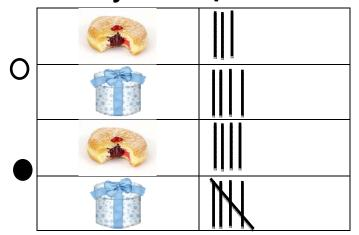




| | | X | X | | |
|---------------|-----------------|---|---|---|---|
| Total Control | | X | X | X | X |
| X | \$ X | X | X | X | X |

3. Which chart shows the correct number of doughnuts and presents?





4. Which graph shows correct number presents and Stars of David?



| T | X | X | X | X | X | X | | |
|----------|---|---|---|---|---|---|---|--|
| X | X | X | X | X | X | X | X | |

| \sim | T | X | X | X | X | X | X | X | |
|--------|---|---|---|---|---|---|---|---|--|
| O | | X | X | X | X | X | X | X | |