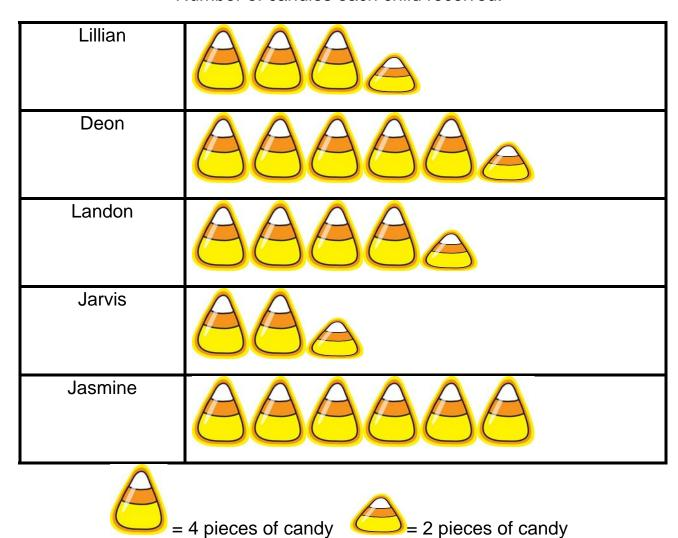
Name:	Date:	

## **Halloween Interpreting Pictograph Worksheet**

Directions: Use the Pictograph below to answer the following questions.

Number of candies each child received.



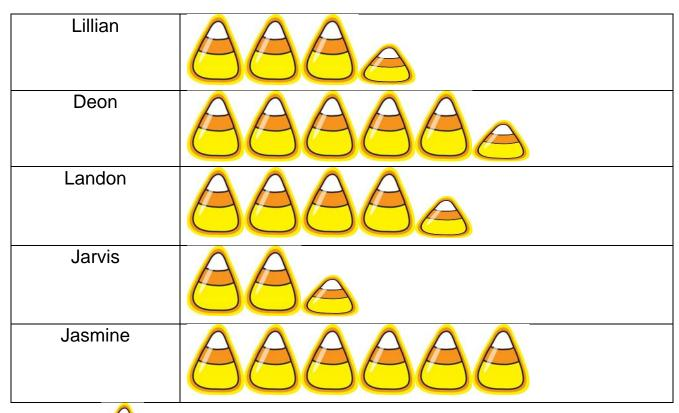
- 1. Which child had 24 pieces of candy?
- 2. How many more pieces of candy did Landon receive than Jarvis?
- 3. How many pieces of candy did Deon receive?
- 4. Which child received the least amount of candy?
- 5. Which child received 14 pieces of candy?

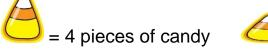
Name:	Date:	
• • ·		

## Halloween Interpreting Pictograph Worksheet Answer Key

Directions: Use the Pictograph below to answer the following questions.

Number of candies each child received.







- 1. Which child had 24 pieces of candy? Jasmine
- 2. How many more pieces of candy did Landon receive than Jarvis? 8
- 3. How many pieces of candy did Deon receive? 22
- 4. Which child received the least amount of candy? Jarvis
- 5. Which child received 14 pieces of candy? Lillian